

Powered by Confident LIMS 1 of 4

Groove Solventless

Sample: 2405FID2796.18474

Strain: Blueberry Muffin Batch #: 1; Lot #: METRC Batch: 1A408010000CABD00000852; METRC Sample: 1A4080100013EC1000002838 Analysis Initiated: 05/29/2024; Report Created: 05/31/2024 Sampling SOP: SOP-0050

Blueberry Muffin Flower (HB64)

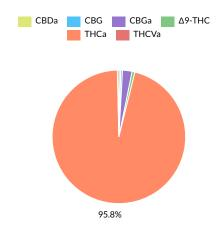
Plant, Flower - Cured, Indoor Harvest/Production Date: 05/10/2024

	23.30% Total Potential Psychoactive THC	0.11% Total CBD	Pass Foreign Matter	
	26.55% Total Raw THC	27.52% Total Cannabinoids	Pass 11.76% Moisture	

Cannabinoids

Analytical Calibration Batch: Cannabinoids AF 05292024

Analyte	LOQ	Mass	Mass
	%	%	mg/g
THCa	0.05	26.36	263.6
∆9-THC	0.05	0.19	1.9
∆8-THC	0.05	ND	ND
THCVa	0.05	0.10	1.0
THCV	0.05	ND	ND
CBDa	0.05	0.13	1.3
CBD	0.05	ND	ND
CBN	0.05	ND	ND
CBGa	0.05	0.64	6.4
CBG	0.05	0.11	1.1
CBC	0.05	ND	ND
Total		27.52	275.2



Total Potential Psychoactive THC = THCa * 0.877 + d9-THC | Total CBD = CBDa * 0.877 + CBD LOQ = Limit of Quantitation; NT = Not Tested; NR = Not Reported; ND = None Detected.

50P-0041: Full spectrum cannabinoid analysis by High Performance Liquid Chromatography with UV detection (HPLC-UV). Reported result is based on sample dry weight. SOP-0035: Foreign matter inspection includes but is not limited to hair, insects, stems, seeds, and feces. SOP-0036: Moisture analysis. Testing listed above may not be included in our current PJLA scope of accreditation. Please consult PJLA Certificate# 102722 for a list of current accredited tests.



Fidelity Diagnostics Laboratory 216 Trade St. Missoula, MT 59808 (406) 926-2211 http://www.fidimt.com License # L-100170-003





Andre Umansky Laboratory Director

Confident LIMS All Rights Reserved



coa.support@confidentlims.com (866) 506-5866 www.confidentlims.com



Accredited to ISO/IEC 17025:2017 Accreditation #: 102722

Testing performed onsite at Fidelity Diagnostics using valid testing methodologies and a quality system as required by state law. Fidelity Diagnostics makes no claims as to the efficacy, safety or other risks associated with any detected or non-detected levels of any compounds reported herein. Results valid only for item tested. Unless otherwise stated all quality control samples performed within specifications established by the Laboratory. Certificate shall not be reproduced, without written approval by the laboratory. Quality and uncertainty data available upon request. Sample conformity is set by the state of Montana Version No. 001

Pass



Powered by Confident LIMS 2 of 4

Groove Solventless

Sample: 2405FID2796.18474

Strain: Blueberry Muffin Batch #: 1; Lot #: METRC Batch: 1A408010000CABD00000852; METRC Sample: 1A4080100013EC1000002838

Analysis Initiated: 05/29/2024; Report Created: 05/31/2024 Sampling SOP: SOP-0050

Analytical Calibration Batch: Terpenes 05092024

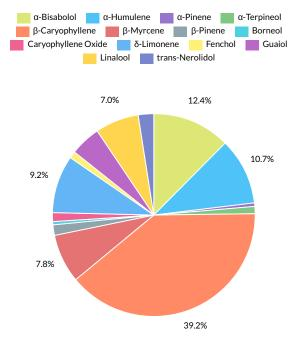


Blueberry Muffin Flower (HB64)

Plant, Flower - Cured, Indoor Harvest/Production Date: 05/10/2024

Terpenes

Analyte	LOQ	Mass	Mass
	%	%	mg/g
β-Caryophyllene	0.008	1.013	10.13
α-Bisabolol	0.008	0.321	3.21
α-Humulene	0.008	0.275	2.75
δ-Limonene	0.008	0.238	2.38
β-Myrcene	0.008	0.201	2.01
Linalool	0.008	0.180	1.80
Guaiol	0.008	0.126	1.26
trans-Nerolidol	0.008	0.064	0.64
β-Pinene	0.008	0.043	0.43
Caryophyllene Oxide	0.008	0.037	0.37
α-Terpineol	0.005	0.030	0.30
Fenchol	0.003	0.028	0.28
α-Pinene	0.008	0.014	0.14
Borneol	0.003	0.013	0.13
α-Phellandrene	0.003	ND	ND
α-Terpinene	0.008	ND	ND
Camphene	0.008	ND	ND
cis-Nerolidol	0.008	ND	ND
δ-3-Carene	0.008	ND	ND
Eucalyptol	0.008	ND	ND
y-Terpinene	0.008	ND	ND
Geraniol	0.008	ND	ND
Geranyl Acetate	0.003	ND	ND
Isopulegol	0.008	ND	ND
Ocimene	0.008	ND	ND
p-Cymene	0.008	ND	ND
Terpinolene	0.008	ND	ND
<u>Total</u>		2.582	25.82



Primary Aromas



LOQ = Limit of Quantitation; NT = Not Tested; NR = Not Reported; ND = None Detected. Results based on dry weight. SOP-0037; GC-FID Analysis of Terpenes in Cannabis and Cannabis Products. Testing listed above may not be included in our current PJLA scope of accreditation. Please consult PJLA Certificate# 102722 for a list of current accredited tests.



216 Trade St. Missoula, MT 59808 (406) 926-2211 http://www.fidimt.com License # L-100170-003





Andre Umansky Laboratory Director

Confident LIMS All Rights Reserved



(866) 506-5866

confident

www.confidentlims.com

coa.support@confidentlims.com

Accredited to ISO/IEC 17025:2017 Accreditation #: 102722

Testing performed onsite at Fidelity Diagnostics using valid testing methodologies and a quality system as required by state law. Fidelity Diagnostics makes no claims as to the efficacy, safety or other risks associated with any detected or non-detected levels of any compounds reported herein. Results valid only for item tested. Unless otherwise stated all quality control samples performed within specifications established by the Laboratory. Certificate shall not be reproduced, without written approval by the laboratory. Quality and uncertainty data available upon request. Sample conformity is set by the state of Montana Version No. 001



Powered by Confident LIMS 3 of 4

Strain: Blueberry Muffin

Groove Solventless

Sample: 2405FID2796.18474

Batch #: 1; Lot #: METRC Batch: 1A408010000CABD00000852; METRC Sample: 1A4080100013EC1000002838 Analysis Initiated: 05/29/2024; Report Created: 05/31/2024 Sampling SOP: SOP-0050

Blueberry Muffin Flower (HB64) Plant, Flower - Cured, Indoor Harvest/Production Date: 05/10/2024					
Residual Solvents Analytical Calibration Batch:					
Analyte LOQ State Limits Mass Status	Analyte LOQ State Limits Mass Status				

LOQ = Limit of Quantitation; NT = Not Tested; NR = Not Reported; ND = None Detected. PPM = Parts per Million. SOP-0060; A mass spectrum analysis of Residual Solvents using Gas Chromatography Mass Spectrometry (Thermo Scientific ISQ7000 GCMS).

Mycotoxins				Pass	Microbials			Pass
Analytical Calibration Batch:	05/29/2024				Analyte	Limit	Mass	Status
Analyte	LOQ Sta	ate Limit	Mass	Status	<u></u> ,	CFU/g	CFU/g	
	PPB	PPB	PPB		Mold	10000	NR	NT
Ochratoxin A	12	20	ND	Pass	Aspergillus flavus	Not Detected in 1.0g	ND	Pass
Total Aflatoxins	20	20	ND	Pass	Aspergillus fumigatus	Not Detected in 1.0g	ND	Pass
					Aspergillus niger	Not Detected in 1.0g	ND	Pass
					Aspergillus terreus	Not Detected in 1.0g	ND	Pass

Salmonella

STEC

NT = Not Tested; NR = Not Reported; ND = None Detected. TNTC = Too Numerous to Count; SOP-0058: STEC and Salmonela analysis on AriaDX qPCR using Medicinal Genomics validated methods. SOP-0063: Aspergillus species specific analysis on AriaDX qPCR using Medicinal Genomics validated methods. SOP-0061: Mold enumeration using Hardy Diagnostics media.

Fidelity Diagnostics Laboratory 216 Trade St. Missoula, MT 59808 (406) 926-2211 http://www.fidimt.com License # L-100170-003

Sciex 6500+ LCMSMS with Exion XR front HPLC.

LOQ = Limit of Quantitation; NT = Not Tested; NR = Not Reported; ND = None Detected. PPB = Parts per Billion. SOP-0042; Pesticide & Mycotoxin screening is performed using





Andre Umansky Laboratory Director Confident LIMS All Rights Reserved coa.support@confidentlims.com

www.confidentlims.com

ND

ND

Pass

Pass

Not Detected in 1.0g

Not Detected in 1.0g



Accredited to ISO/IEC 17025:2017 Accreditation #: 102722

Testing performed onsite at Fidelity Diagnostics using valid testing methodologies and a quality system as required by state law. Fidelity Diagnostics makes no claims as to the efficacy, safety or other risks associated with any detected or non-detected levels of any compounds reported herein. Results valid only for item tested. Unless otherwise stated all quality control samples performed within specifications established by the Laboratory. Certificate shall not be reproduced, without written approval by the laboratory. Quality and uncertainty data available upon request. Sample conformity is set by the state of Montana Version No. 001



Powered by Confident LIMS 4 of 4

Groove Solventless

Sample: 2405FID2796.18474

Strain: Blueberry Muffin Batch #: 1; Lot #: METRC Batch: 1A408010000CABD00000852; METRC Sample: 1A4080100013EC1000002838 Analysis Initiated: 05/29/2024; Report Created: 05/31/2024 Sampling SOP: SOP-0050

Blueberry Muffin Flower (HB64)

Plant, Flower - Cured, Indoor Harvest/Production Date: 05/10/2024

Pesticides


Analytical Calibration Batch: 05/29/2024

Analyte	LOQ	State Limit	Expanded Limit	Mass	Status
	PPM	PPM	PPM	PPM	
Abamectin	0.12	0.5	0.5	ND	Pass
Acequinocyl	0.12	2	2	ND	Pass
Bifenazate	0.12	0.2	0.2	ND	Pass
Bifenthrin	0.12	0.2	0.2	ND	Pass
Chlormequat chloride	0.12	1	1	ND	Pass
Cyfluthrin	0.12	1	1	ND	Pass
Daminozide	0.12	1	1	ND	Pass
Etoxazole	0.12	0.2	0.2	ND	Pass
Fenoxycarb	0.12	0.2	0.2	ND	Pass
Imazalil	0.12	0.2	0.2	ND	Pass
Imidacloprid	0.12	0.4	0.4	ND	Pass
Myclobutanil	0.12	0.2	0.2	ND	Pass
Paclobutrazol	0.12	0.4	0.4	ND	Pass
Pyrethrins	0.12	1	1	ND	Pass
Spinosad	0.12	0.2	0.2	ND	Pass
Spirotetramat	0.12	0.2	0.2	ND	Pass
Trifloxystrobin	0.12	0.2	0.2	ND	Pass

LOQ = Limit of Quantitation; NT = Not Tested; NR = Not Reported; ND = None Detected. PPM = Parts per Million. SOP-0042; Pesticide & Mycotoxin screening is performed using Sciex 6500+ LCMSMS with Exion XR front HPLC.



216 Trade St. Missoula, MT 59808 (406) 926-2211 http://www.fidimt.com License # L-100170-003





Andre Umansky Laboratory Director

Confident LIMS All Rights Reserved



www.confidentlims.com

coa.support@confidentlims.com (866) 506-5866



Accredited to ISO/IEC 17025:2017 Accreditation #: 102722

Testing performed onsite at Fidelity Diagnostics using valid testing methodologies and a quality system as required by state law. Fidelity Diagnostics makes no claims as to the efficacy, safety or other risks associated with any detected or non-detected levels of any compounds reported herein. Results valid only for item tested. Unless otherwise stated all quality control samples performed within specifications established by the Laboratory. Certificate shall not be reproduced, without written approval by the laboratory. Quality and uncertainty data available upon request. Sample conformity is set by the state of Montana Version No. 001



Pass